# **WRF Reference Configurations**

Jamie Wolff<sup>1</sup>%\*, Louisa Nance<sup>1</sup>%, Ligia Bernardet<sup>2</sup>&%, Barbara Brown<sup>1</sup>%

<sup>1</sup>National Center for Atmospheric Research, Boulder, CO <sup>2</sup>NOAA Earth System Research Laboratory, Boulder, CO

### Overview

#### DTC

The Developmental Testbed Center (DTC) provides a link between the research and operational communities in order to more efficiently transfer new technologies in numerical weather prediction (NWP) from research to operations. Extensive testing and evaluation must be performed to ensure that these new techniques are indeed ready for operational consideration. At the DTC, NWP research and operational communities interact to test and evaluate new developments in the Weather and Research Forecasting (WRF) model, for both research applications and operational implementation (Bernardet et al. 2008).

# WRF

The WRF model receives contributions of new methods and features from both the operational and research communities. Development of the WRF system is led by NCAR, NOAA/NCEP/EMC, and NOAA/ESRL with partnerships at USAF/AFWA, USA/ARL, FAA, USN/NRL and USN/OON (see Appendix A for acronym expansions), as collaborations with universities and other government agencies in the U.S. and overseas. In addition, through contributions to the WRF repository, a wide range of researchers from various arenas have the ability to share their new developments with the community, creating the potential for the most qualified techniques to advance into operations. The WRF system also provides a common framework that simplifies the implementation and testing of these new methods and capabilities.

The current WRF model has two dynamic cores; the Advanced Research WRF (ARW) and the Nonhydrostatic Mesoscale Model (NMM). In addition to dynamic core, several other elements of the WRF model are user configurable. These elements include the domain (i.e., location, resolution. and nesting). physical parameterizations, analysis nudging, observation nudging, to name a few. Ultimately, the resulting model forecasts will vary depending on how the model is configured by the user.

#### WRF Code

The WRF repository consists of community developed code from which different configurations, including operational ones, can be defined, as shown in Figure 1. These components are described in more detail in this section.

# WRF Repository

The code contained in the WRF repository is developed by members of the WRF community as a whole, including the research community and operational centers. Newly developed methods or enhancements to existing methods offered as contributions to the WRF system must address a potential need or make improvements over current NWP techniques. Before code can be checked in to the WRF repository, it must be written in the WRF Software Framework, must meet WRF coding conventions and standards, and pass designated testing. More information about code contribution standards and procedures can be found at: http://www.mmm.ucar.edu/wrf/WG2/WRF con ventions.html http://www.mmm.ucar.edu/wrf/docs/contrib\_inf o.pdf. Although the WRF repository is housed at NCAR/CGD and maintained by NCAR/MMM, along with the DTC, the code contributions to the WRF repository are generally maintained and documented by the author.

Proposed changes to the WRF repository are reviewed at regular (e.g., bi-weekly or weekly)

<sup>&</sup>amp;Contract with Systems Research Group, Colorado Springs, CO

<sup>%</sup> Also affiliated with the Developmental Testbed Center, Boulder, CO

<sup>\*</sup>Corresponding author address: Jamie Wolff, NCAR/RAL, P.O. Box 3000, Boulder, CO 80307, email: jwolff@ucar.edu

meetings of the WRF Developers' Committee. Once changes are approved, and before they are checked into the WRF code repository, each bundle of proposed changes must pass a basic regression test. The basic regression test consists of building the code without optimization for different machine configurations (including serial, OpenMP and MPI). Each dynamic core is run out 10 time steps for a set of physics configurations. Regression tests are performed to ensure the results complete the 10 time-step runs without producing NaNs (pass/fail test), and that each output variable is identical ("bit-for-bit") when compared to a similar run with a different number of processors (current tests consist of runs using the serial build on 1 processor versus the OpenMP and MPI builds on 4 processors). When all of the qualified changes for the week have been checked into the repository, a final regression test is performed on an extensive set of runs (e.g., fully optimized, quilting, I/O in GRIB format). Bit-for-bit checks are again performed for each output variable of the runs using different numbers of processors, excluding the full optimization runs which are only examined for completion of 10 time steps without producing NaNs. Currently, regression tests performed as part of the pre- and postcheck-in process do not examine computational performance (the time required to generate a forecast) or accuracy of the forecast.

## **Operational Configuration**

An Operational Configuration is a stable, reliable, and robust configuration of the model that is being run operationally at one of the operational forecast centers (e.g., NCEP or AFWA). Each Operational Configuration is extensively tested computational for performance on its target hardware and for forecast accuracy. While developmental testing and evaluation of WRF codes may be done by partnering organizations, final responsibility for testing and acceptance of Operational Configurations lies operational with the prediction centers. The current Operational Configurations are maintained by the respective operational center.

## **DTC Reference Configurations**

## Purpose

Currently, with the possible exception of Operational Configurations, there are no

published baselines or standard statistical results for well-tested configurations of the WRF model. Moreover, there are no sets of tested WRF configurations that can help guide the selection of configurations to be considered for the next generation Operational Configurations. To create the infrastructure to address these and possibly other issues, the concept of WRF Reference Configurations (RCs) has been proposed by the DTC.

Reference Configurations will serve both the operational and research communities. conducting carefully controlled, rigorous testing, including the generation of verification statistics, Reference Configurations will provide the operational community guidance for selecting configurations with potential value operational implementation. Reference Configurations will provide the research community with baselines against which the impacts of new techniques can be evaluated. Statistical results for a Reference Configuration may also aid researchers in selecting a configuration to use for their projects. Reference Configurations are anticipated to be limited in number, based on resources and the level interest of the modeling community, and will be maintained by periodic retesting as the WRF system evolves. Thus, the extensive tests performed on the Reference Configurations will provide the entire user community with specific information regarding whether the configurations remain robust and efficient, and have improved forecast skill over previous versions. The goal is continually evolve the Reference Configurations as new NWP techniques are integrated into the WRF system and to sustain an optimal mix of testing between past Reference Configurations (to maintain statistics from previous years) and new Reference Configurations (which represent the latest promising developments).

## Definition

A Reference Configuration is defined as a particular collection of configuration files that are set at compile time (i.e., configure.wrf, dynamic core, Registry) and run-time (e.g., namelist.input). Each Reference Configuration will be uniquely defined and detailed in a design document that will be distributed to the user community. The details of this definition will then allow for a user to exactly replicate the results produced. Reference Configurations will be extensively tested, documented, and the

baseline data and statistical verification results will be made available to the community.

The DTC will solicit feedback from operational centers and the research community on which configurations to establish and maintain. These suggestions will be obtained from the community at large via a DTC webpage submission process, during the WRF Users

Workshop and NWP conferences, from the DTC Advisory Board and the DTC Executive Committee. Operational Configurations obtained directly from operational centers will make up a subset of the Reference Configurations. Figure 1 shows how Reference Configurations fit with respect to the WRF repository and Operational Configurations.

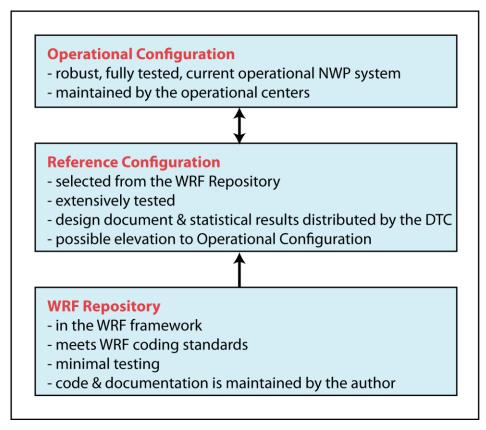


Figure 1: WRF Code and Configurations

Striking a balance between keeping a traceable history of results from year to year and testing new features and capabilities in NWP will be critical in considering which configurations will Ultimately, he tested. the candidate configurations will be selected based on their potential use and value added to the research and operational communities. If a Reference Configuration becomes out of date with current technology in the field of NWP, it may be moved to a "retired" status and replaced by another configuration shown to be more relevant. A prioritized list of candidate configurations will be drafted by the DTC and presented to the DTC

Advisory Board for review and the DTC Executive Committee for final approval.

The path for a particular configuration in the WRF repository (in this case including an Operational Configuration) to become a Reference Configuration is illustrated in Figure 2. After the prioritized list of candidate configurations is established, extensive testing and evaluation is performed to designate Reference Configurations, with results archived and distributed to the user community.

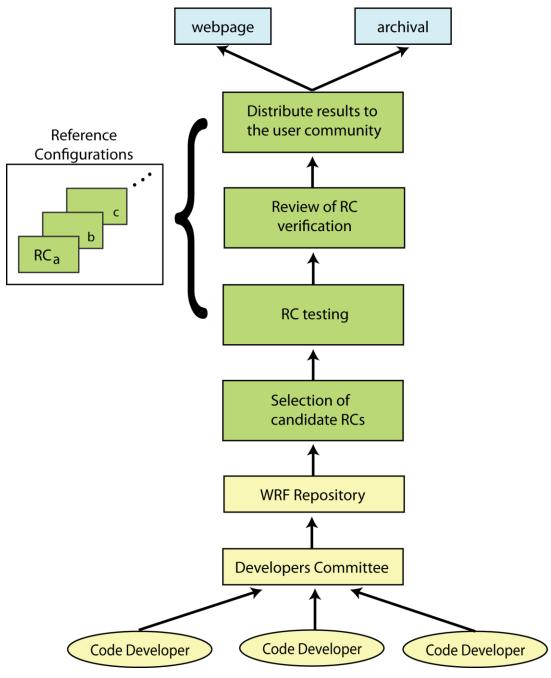


Figure 2: Path to Reference Configuration

# **Testing**

Using the prioritized list of candidate configurations established by the DTC Advisory Board, the DTC will test each configuration based on the resources available. This test will aid in providing a baseline for a particular Reference Configuration, so that future tests can verify timing and performance have not been adversely affected by code changes. The tests will be retrospective in nature and encompass a

large number of cases. The cases will be selected in order to encapsulate the broad range of weather regimes from null, to weak or strong events. The exact periods and domains chosen will vary depending on the configuration being tested and the type of phenomenon that the configuration is designed to forecast. For some configurations, these cases may be from all four seasons (e.g., extratropical domains for general predictions) while for others the cases might

come from a particular season (e.g., hurricane season, convective season).

Before testing begins on a new Reference Configuration, a design document will be created detailing the specifications of the testing to be done. In addition to the details of the configuration of the model (compile-time and run-time settings), this document will also include specific information on the domain size, location, map projection, grid spacing, geophysical fields, forecast length and dates being run. The document will also identify post-processing and verification methodologies.

Since the WRF code repository changes on almost a weekly basis and new WRF public releases typically occur annually, the schedule of Reference Configuration testing must be designed accordingly. A diagram showing when Reference Configuration testing is expected to occur relative to the evolution of the WRF

repository and WRF releases is shown in Figure 3. The horizontal line represents the WRF repository changing over time. The vertical hash marks represent WRF repository updates; the green hash marks represent check-ins related to on-going development of WRF code, while the red hash marks depict bug-fix check-ins during the period when the repository is frozen for pre-release testing.

For results to be most relevant to the user community, Reference Configuration testing (i.e., RC<sub>a</sub>, RC<sub>b</sub> in Figure 3) will be based on official releases of the WRF code with the inclusion of any bug fixes that have been posted before the retrospective testing begins. However, the DTC reserves the right to serve the needs of its sponsor agencies by testing, at any time, a newly contributed technique (a "tagged" version from the WRF repository) not yet available in the official release (i.e., RC<sub>c</sub> in Figure 3).

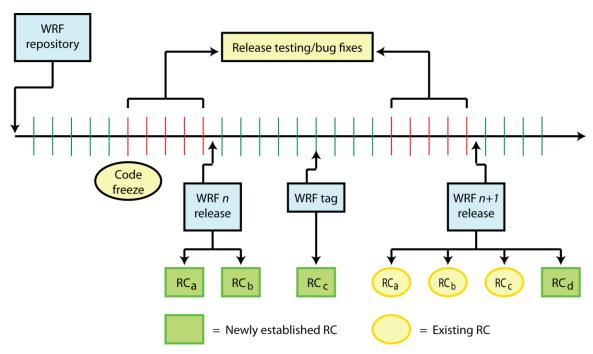


Figure 3: DTC Reference Configuration testing relative to the evolution of the WRF repository and releases.

### Verification

Once a Reference Configuration has been run for the specified set of cases, extensive verification statistics will be computed. The Model Evaluation Tools (MET) verification package will be used when appropriate with detailed information provided on how it was configured and run. If MET is not used, the details of the verification package utilized will be fully disclosed in the design document. The statistics computed will be clearly identified in the design document and explained in the report on the

Configuration Reference evaluation. Verification approaches may include, but are not limited to, current standard verification statistics in wide use by the NWP community (e.g., RMSE, bias, ETS). In addition, new verification techniques relevant for the particular configuration and its intended applications may be applied in the evaluation. Confidence intervals will be provided as appropriate. A range of variables and levels will be evaluated, including surface and upper-air predictions for temperature, humidity and wind, as well as Additional quantities may be precipitation. verified as appropriate for a particular application of the Reference Configuration (e.g., cloud ceiling and visibility for an aviationforecast configuration). If the Reference Configuration has been tested for a prior WRF release, results from current testing will also be compared to previous results.

# Dissemination of Results

Once the verification results have been completed, the results will be distributed to the user community via the DTC webpage and all the input and output datasets will be archived for at least one year. The webpage will provide instructions on how to set up a particular Reference Configuration, including where to access the raw data and configuration files. It will contain verification statistics from each Reference Configuration for each testing period and, thus, provide a traceable history to the user community as the model code changes.

# **Community Contributed Reference Configurations**

#### Purpose

It is recognized that extensive data sets are also being produced by the WRF user community. These data sets may provide additional resources to leverage and results which will, ultimately, benefit the community as a whole. In order to take advantage of these data, and potentially create a more extensive collection of model verification results across a broader range of forecast applications than would be possible with the DTC Reference Configurations alone, the concept of Community Contributed Reference Configurations (CCRCs) has been adopted.

# Definition

For a user defined configuration to become a Community Contributed Reference

Configuration, the contributing user will be required to submit a configuration description document in which the details of the code and the configuration are fully disclosed. The details to be described in this document must include: the version of the code and any local modifications made to it; compile-time and runtime configurations of the code; specific information on the domain size, location, map projection, grid spacing, input data utilized for initialization and boundary conditions, additional observations used, geophysical fields, forecast length and dates run; and information on the post processing package used. A sufficient quantity of cases which represent a broad range of weather regimes relevant for that particular application must be available from a consistent (unchanged) version and configuration of the code in order to qualify to become a Community Contributed Reference Configuration. Interaction with the DTC will be necessary to ensure that this condition has been met. In order to keep the results most relevant to the user community, results from old versions of the code will eventually be retired or may be updated by the contributor with results from a more current version of WRF.

# Verification

The MET verification package is strongly recommended to compute a minimum set of verification measures (e.g. RMSE, bias, ETS) applied to basic surface and upper air meteorological fields (e.g. temperature, winds, moisture, precipitation) when appropriate. The specifics of how MET was configured and run must be included in the users configuration description document. MET is a widelydistributed and supported community package which, when utilized, will enable other users to easily reproduce results from a particular configuration. It will also ensure that users evaluating different configurations are using a consistent set of verification methods and tools. The use of verification software other than MET must be vetted through the DTC and full disclosure of how specific verification measures were computed must be included in the configuration description document. Computation of a minimum set of verification measures will ensure that there is some number of consistent variables to allow for intercomparison with other configurations by the user community. Additional verification measures and variables relevant to a specific forecast application may also be included in order to supplement the minimum requirements. Confidence intervals are required where appropriate. Spatial and temporal stratifications in the verification statistics are encouraged when appropriate, but not required. It is recommended that the contributing user provide the observation files utilized for verification to the DTC for archival storage. These files will then be made available to the community upon request for comparison to different configurations run over the same forecast period.

### Dissemination of Results

A summary of the results, prepared by the contributing user, will be posted on the DTC webpage under the heading of Community Contributed Reference Configurations. The results posted may include a detailed analysis on the DTC webpage or a short summary with a link to a user established verification display maintained by the user. Additional comments pertaining to any piece of the end-to-end process (e.g. issues encountered during setup, future work) will also be welcome.

# **Summary**

Detailed in this document are the concepts of DTC and Community Contributed Reference Configurations. The intent is to widely publicize verification results from a variety of configurations that have been extensively tested and evaluated either by the DTC or a member of the WRF community to serve both the research and operational communities. It is anticipated that this may be an evolutionary process based on feedback from the community at large as both of these concepts are implemented. Further information will be made available on the DTC webpage at: <a href="http://www.dtcenter.org/config/">http://www.dtcenter.org/config/</a>.

#### Acknowledgments

The authors would like to thank the following people who participated in developing the concept of Reference Configurations through earlier discussions: Tom Henderson and Steven Koch of NOAA ESRL, Laurie Carson, Robert Gall, Dave Gill, Lacey Holland, Tara Jensen, Joe Klemp, Jordan Powers and Beth Weekley of NCAR, Nelson Seaman of NOAA, Steven Rugg of AFWA, Geoff DiMego, Steve Lord, and Naomi Surgi of NOAA NCEP, Jack Kain of NSSL, Brian Colle of SUNY, and Clifford Mass of UW.

#### References

Bernardet, L., L. Nance, M. Demirtas, S. Koch, E. Szoke, T. Folwer, A. Lought, J. L. Mahoney, H.-Y. Chuang, M. Pyle, and R. Gall, 2008: The Developmental Testbed Center and its Winter Forecasting Experiment. *Bull. Amer. Meteor. Soc.*, **89**, 611-627.

# **Appendix A: List of Acronyms**

AFWA	Air Force Weather Agency
ARL	Army Research Laboratory
ARW	Advanced Research WRF
DTC	Developmental Testbed Cente

CCRC Community Contributed Reference Configuration

CGD Climate and Global Dynamics Division
EMC Environmental Modeling Center
ESRL Earth System Research Laboratory

ETS Equitable Threat Score

FAA Federal Aviation Administration

I/O Input and Output
GRIB GRIdded Binary
MET Model Evaluation Tools

MMM Mesoscale and Microscale Meteorology Division

MPI Message Passing Interface

NCAR National Center for Atmospheric Research
NCEP National Centers for Environmental Prediction
NOAA National Oceanic and Atmospheric Administration

NMM Nonhydrostatic Mesoscale Model
NRL Naval Research Laboratory
NSSL National Severe Storms Laboratory
NWP Numerical Weather Prediction

OON Office of the Oceanographer of the Navy

RC Reference Configuration RMSE Root Mean Square Error

SUNY Stony Brook University, New York

USA United States Army
USAF United States Air Force
USN United States Navy
UW University of Washington
WRF Weather Research and Forecasting

Wedner Research and Forecastin